



MICRO SURFACE MOUNT SCHOTTKY BRIDGE

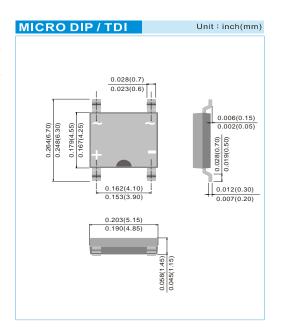
VOLTAGE 40 Volt CURRENT 3 Ampere

FEATURES

- Plastic package has Underwriters Laboratory Flammability Classification 94V-O.
 Flame Retardant Epoxy Molding Compound.
- Exceeds environmental standards of MIL-S-19500/228
- · Low power loss, high efficiency.
- · Low forward voltage, high current capability
- High surge capacity.
- Super fast recovery times, high voltage.
- · Epitaxial chip construction.
- Lead free in compliance with EU RoHS 2011/65/EU directive.
- Green molding compound as per IEC61249 Std. . (Halogen Free)

MECHANICAL DATA

- · Case: TDI Molded plastic
- Terminals: Lead solderable per MIL-STD-750, Method 2026
- · Polarity: As marked.
- Weight: 0.003 ounces, 0.09 grams.
- · Marking: Part number



ABSOLUTE MAXIMUM RATINGS (Ta=25°C unless otherwise noted)

PARAMETER			VALUE	UNITS
Maximum Peak Repetitve Reverse Voltage		VRRM	40	V
Maximum RMS Reverse Voltage		Vrms	28	V
Maximum DC Blocking Voltage		Vr	40	٧
Maximum Average Forward Current		lf(AV)	3	Α
Peak Forward Surge Current : 8.3ms single half sine-wave sup on rated load per diode	erimposed	IFSM	60	Α
Typical Thermal Resistance	(Note 2) (Note 1)	Rөја Rөјс	145 27	°C/W
Operating Junction Temperature Range		TJ	-55 to +150	°C
Storage Temperature Range		Тѕтс	-55 to +150	°C

NOTES:

- 1. Mounted on a FR4 PCB, single-sided copper, with $100 \mathrm{cm}^2$ copper pad area.
- 2. Mounted on a FR4 PCB, single-sided copper, mini pad.





ELECTRICAL CHARACTERISTICS (TA=25°C unless otherwise noted)

PARAMETER	SYMBOL	TEST CONDITIONS		MIN.	TYP.	MAX.	UNIT
Breakdown voltage per diode	VBR	I R=0.5mA		40	-	-	٧
Instantaneous forward voltage per diode	VF	I F=3A	T _A =25°C	-	0.5	0.53	V
		I F=3A	Ta=125°C	-	0.44	-	V
Reverse current per diode	1-	VR=28V		-	10	-	μΑ
	l R	VR=40V	T _A =25°C T _A =100°C	-	- 15	100	μA mA

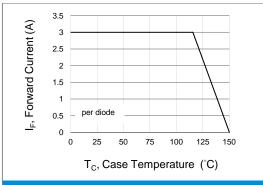


Fig.1 Forward Current Derating Curve

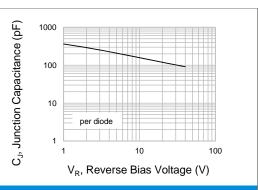


Fig.2 Typical Junction Capacitance

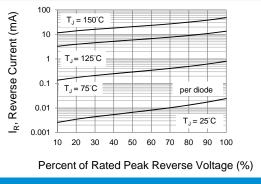


Fig.3 Typical Reverse Characteristics

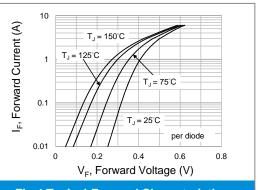


Fig.4 Typical Forward Characteristics

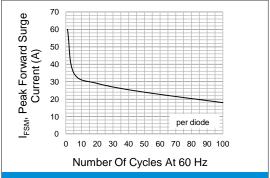
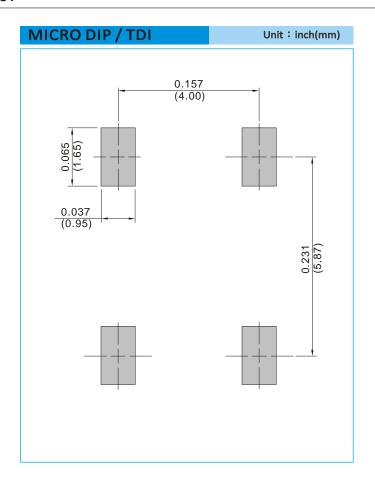


Fig.5 Maximum Non-Repetitive Peak Forward Surge Current Uni-Directional Use Only





MOUNTING PAD LAYOUT



ORDER INFORMATION

• Packing information

T/R - 4K per 13" plastic Reel

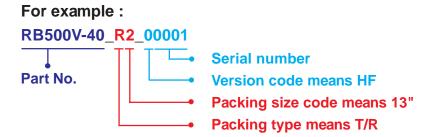
T/R - 1K per 7" plastic Reel





Part No_packing code_Version

TS340IS_R1_00001 TS340IS_R2_00001



Packing Code XX			Version Code XXXXX			
Packing type	1 st Code	Packing size code	2 nd Code	HF or RoHS	1 st Code	2 nd ~5 th Code
Tape and Ammunition Box (T/B)	A	N/A	0	HF	0	serial number
Tape and Reel (T/R)	R	7"	1	RoHS	1	serial number
Bulk Packing (B/P)	В	13"	2			
Tube Packing (T/P)	Т	26mm	X			
Tape and Reel (Right Oriented) (TRR)	S	52mm	Y			
Tape and Reel (Left Oriented) (TRL)	ш	PANASERT T/B CATHODE UP (PBCU)	U			
FORMING	F	PANASERT T/B CATHODE DOWN (PBCD)	D			





Disclaimer

- Reproducing and modifying information of the document is prohibited without permission from Panjit International Inc..
- Panjit International Inc. reserves the rights to make changes of the content herein the document anytime without notification. Please refer to our website for the latest document.
- Panjit International Inc. disclaims any and all liability arising out of the application or use of any product including damages incidentally and consequentially occurred.
- Panjit International Inc. does not assume any and all implied warranties, including warranties
 of fitness for particular purpose, non-infringement and merchantability.
- Applications shown on the herein document are examples of standard use and operation.
 Customers are responsible in comprehending the suitable use in particular applications.
 Panjit International Inc. makes no representation or warranty that such applications will be suitable for the specified use without further testing or modification.
- The products shown herein are not designed and authorized for equipments requiring high level of reliability or relating to human life and for any applications concerning life-saving or life-sustaining, such as medical instruments, transportation equipment, aerospace machinery et cetera. Customers using or selling these products for use in such applications do so at their own risk and agree to fully indemnify Panjit International Inc. for any damages resulting from such improper use or sale.
- Since Panjit uses lot number as the tracking base, please provide the lot number for tracking when complaining.